

Growth & Risk Management as the Cycle Turns

Morgan Stanley

European Banks & Financials Conference

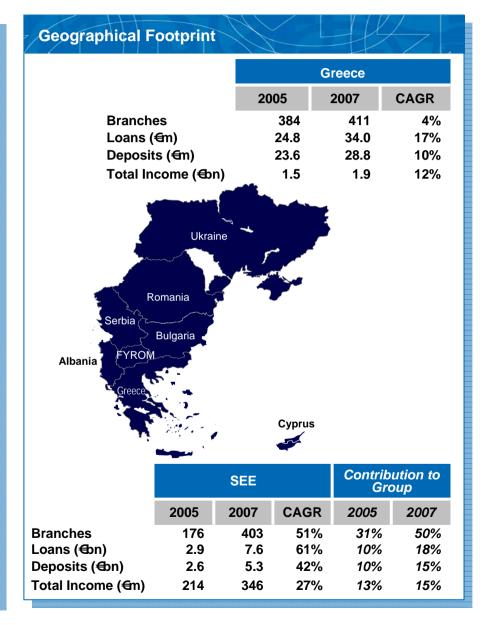
3 April 2008

Alpha Bank at a Glance



Overview

- Founded in 1879 by the Costopoulos family which today controls 11% of the Bank
- Consistency in management ensuring firm implementation of Alpha Bank's strategy
- A leading franchise in Greece
 - √ 3rd largest branch network with 411 branches
 - ✓ €34bn of customer loans, equivalent to 15.1% market share
 - ✓ €28.8bn of customer deposits, equivalent to 12.7% market share
- Rapidly growing presence across SEE
 - ✓ €7.6bn of customer loans, up 88% y-o-y, translating into a 7.3% market share
 - ✓ Out of 403 branches only 237 have reached mature equivalent sales capacity
 - ✓ Significant presence in Romania and Cyprus
- Current market capitalisation of €8.2bn



Key Challenges for European Banks



Key Themes



Funding

- European banks have become more reliant on wholesale funding (loan/deposit ratio of 145%¹ in 2007 vs. 139%¹ in 2005)
- Loss of investor's confidence in the markets has led to constrained liquidity in interbank markets (spreads² have increased by approximately 70bps since July 2007)
- As a result, wholesale funding costs have significantly increased (115 125bps funding for a 5-yr senior unsecured issue of a AA- rated bank vs. pre-volatility level of 8-10bps)

2

Asset Quality

- Risk provisioning still close to historic lows but expected to deteriorate (42bps in 2006 vs. 46bps in 2008E), coupled with decline in Euro area GDP growth expectations since early 2008 (1.9% today vs. 2.3% a year ago)
- Continued uncertainty about full extent of write-downs, e.g. legacy assets, AFS securities, with significant repercussions on new loan development (estimated write-downs so far of c. US\$200bn³, total expected write-downs of US\$400bn³)



Capitalisation

- EU banks more highly geared than US commercial banks (equity / assets ratio of 5.5% in Europe vs. 10.1% in the US)
- Average disguising wide range of differences across Europe, with core Tier 1 ratio ranging between 4.5% and 10.2%
- Continued uncertainty with respect to "true" book value (European banks trading close to historic P/BV lows)

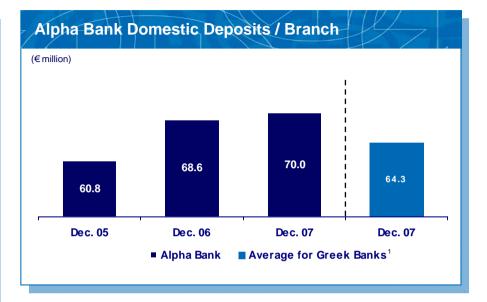
Source: Bloomberg, ECB, Merrill Lynch Research

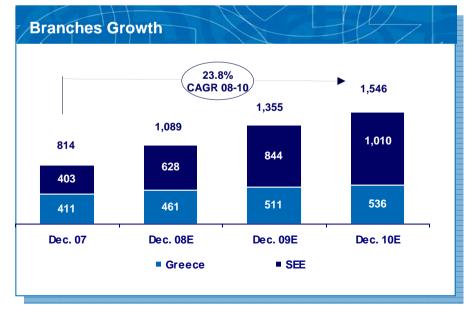
- (1) Excluding Germany, based on ML estimates for covered European retail banks
- (2) Spread between 3M euro generic government bond yield and 3M interbank interest rate
- (3) Source: Meeting of G7 finance ministers in Tokyo in 2008

1 A Robust Retail Deposit Gathering Franchise...



- Proven deposit gathering track record in Greece
 - ✓ Extensive nationwide branch network
 - ✓ Almost 10% higher productivity compared to peers
 - Amongst the highest sight and savings deposits per branch
 - ✓ 125 new branches by 2010
- Expansion into SEE at a very early stage
 - Deposits penetration will accelerate as branch network matures
 - √ 607 new branches by 2010
 - ✓ Relatively low deposit penetration



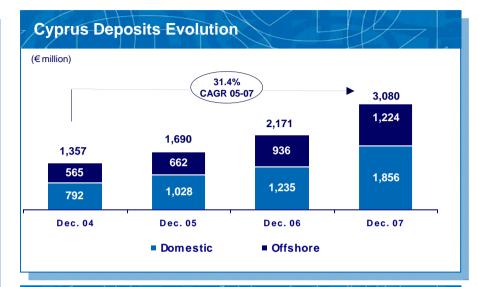


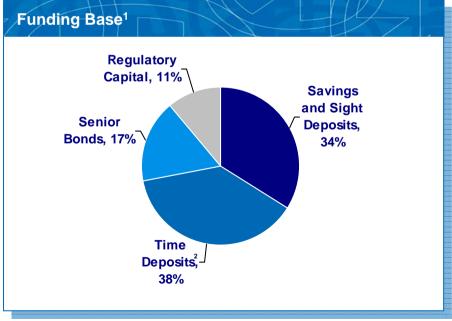
1 ... With a Well Diversified Funding Mix



Strong Deposit gathering franchise in Cyprus

- √ 7.000 offshore customers
- Intense marketing efforts built on our geographic presence; representative office in Russia; retail network in 6 SEE countries; UK
- Diversified funding mix
 - First Greek bank to establish an EMTN in 1999
 - Raised more than €1bn ytd in wholesale funds
 - No securitisations so far; totally unleveraged balance sheet
- Additional wholesale sources
 - **ECP** programme
 - Covered bonds
 - **US MTN programme**
 - Consumer credit securitisation
 - Redeemable preference shares

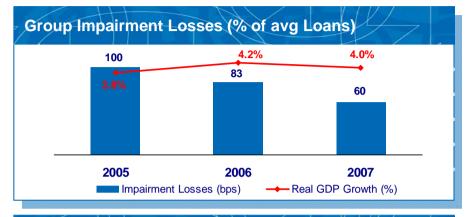


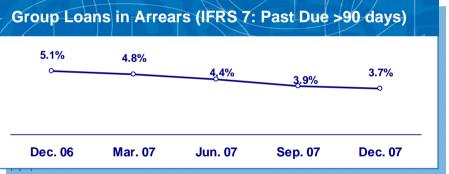


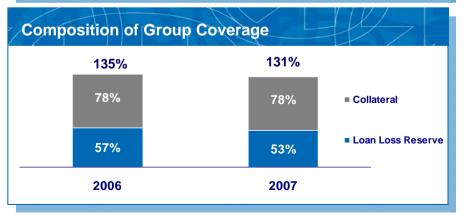
2 Credit Risk Firmly under Control...



- No subprime or related investments
- Significant improvement in credit quality since 2005 mainly due to
 - Stringent, consistently applied credit risk underwriting criteria
 - Re-engineering efforts across the credit value chain
 - Write-offs of €754mn over past two years
 - Benign environment for business lending
- Loans in arrears at 3.7%, below market average of 5.1%
- Adequate asset quality coverage ratios,
 i.e. 130% including collateral





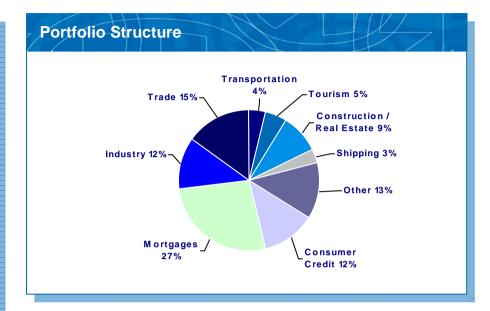


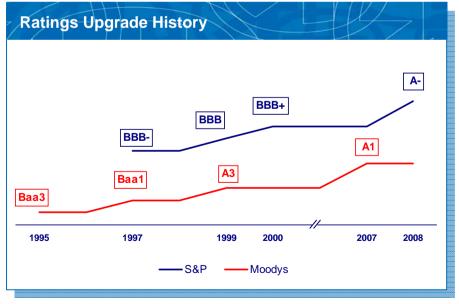
2 ... Endorsed by Recent Upgrade by S&P



- Well diversified loan book
 - Leadership in business lending builds on consistently prudent underwriting
 - ✓ Inroad into retail and SEE allows for balanced loan book
 - ✓ No sectoral or single name concentration
- One of very few banks to be upgraded by S&P to A- within an adverse market environment

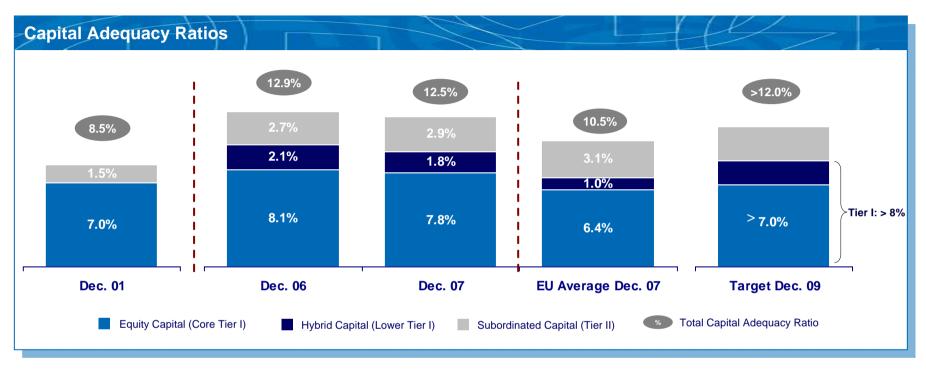
 Only Greek company to consistently pay dividends post World War II

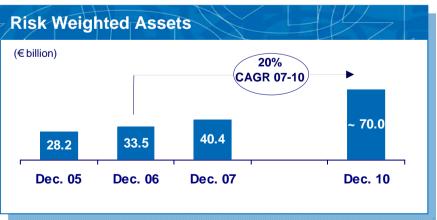




3 Capital: Acting from a Position of Strength







Considerations

- Limited Goodwill on books of only €109mn; Equity of €3,371mn
- Alpha Bank better capitalized relative to the EU retail banks
 - ✓ Core Tier I at 7.8% in 2007 well above EU average of 6.4%
 - Tier I ratio at 9.6% vs. EU average of 7.4%

Investor Relations Contacts



ALPHA BANK

40, Stadiou Street, 102 52 Athens, Greece

E-mail : InvestorRelations@alpha.gr

Internet : www.alpha.gr

Reuters : ACBr.AT Bloomberg : ALPHA GA

Mr. Marinos Yannopoulos

General Manager and CFO

+30210 3262 366

myannopoulos@alpha.gr

Mr. Michael Massourakis

Group Chief Economist

+30210 3262 828

mmassourakis@alpha.gr

Mr. Vassilios Psaltis

Head of Group Investor Relations &

Corporate Development

+30210 326 4 009

vpsaltis@alpha.gr

Ms. Elena Katopodi

Investor Relations Officer

+30210 326 4 184

ekatopodi@alpha.gr

Ms. Maria Chatzi

Investor Relations Officer

+30210326 4 112

mchatzi@alpha.gr

DISCLAIMER

This presentation contains forward-looking statements, which include comments with respect to our objectives and strategies, and the results of our operations and our business, considering environment and risk conditions.

However, by their nature, these forward-looking statements involve numerous assumptions, uncertainties and opportunities, both general and specific. The risk exists that these statements may not be fulfilled. We caution readers of this presentation not to place undue reliance on these forward-looking statements as a number of factors could cause future Group results to differ materially from these targets.

Forward-looking statements may be influenced in particular by factors such as fluctuations in interest rates, exchange rates and stock indices, the effects of competition in the areas in which we operate, and changes in economic, political, regulatory and technological conditions. We caution that the foregoing list is not exhaustive.

When relying on forward-looking statements to make decisions, investors should carefully consider the aforementioned factors as well as other uncertainties and events.